Em²-Server



Software solution for energy monitoring and electrical data analysis



Benefits

- Ease of energy monitoring and electrical data analysis thanks to a software-based solution.
- Full stack solution. Linux-based solution including operating system, database and web user interface.
- Multisite data aggregator: up to 100 remote installations.
- Configurable account management: different levels of user accounts and multiple languages available.
- Ease of deploying, either On-premises or in the Cloud.
- · One shot license: no annual fees.

Description

Em²-Server is the extension of the Carlo Gavazzi range of energy meters and power analysers. It allows multiple users to access to information according to their profile through its web interface and to manage energy and electrical data from multiple sites. Data are delivered via Internet by UWP 3.0 and/or VMU-C EM devices connected locally to energy meters and power analysers. Data are also time-normalized, stored on a database and aggregated according to the needs. A set of analysis tools and reporting functions allows users to get the most profitable value from the measured data points.

Main features

- Compatible with any Carlo Gavazzi energy meter and power analyser, via local data aggregators (UWP 3.0 or VMU-C EM).
- Compatible with any Modbus energy meter thanks to the UWP 3.0 Modbus Commander or the VMU-C EM Modbus Driver Editor.
- · Distributed as VMware® virtual machine, ready for use without any external database or software tool.

Note: Carlo Gavazzi has not any technical or commercial agreement with VMware®.

- Simple per-gateway licensing plan.
- · Robust relational database.
- · Account-based data access.



Main functions

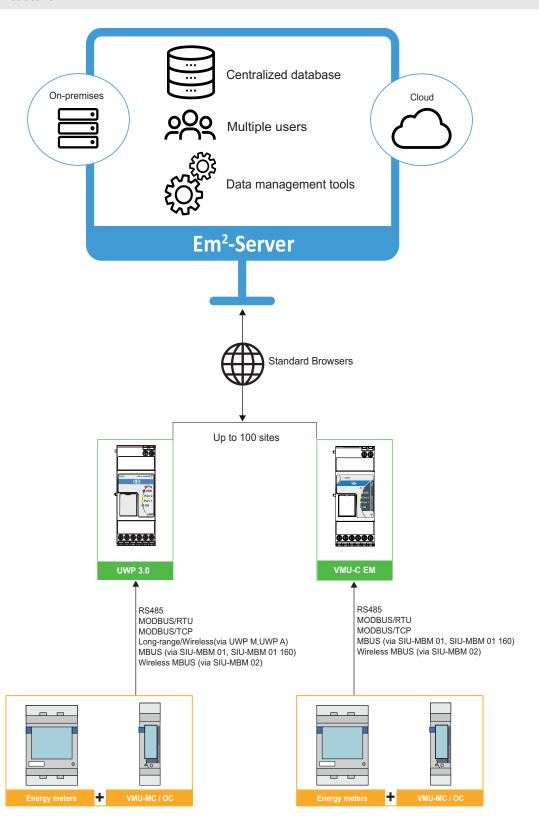
- Data aggregation for analysis and reporting from up to 100 distributed sites.
- Compatibility with any Carlo Gavazzi energy meters and power analysers, via UWP 3.0 or VMU-C EM local aggregators.
- · Virtual meters and virtual POD (point of delivery) creation.
- · On-the-fly data aggregation: data are transmitted by UWP 3.0 or VMU-C EM and immediately processed.
- · Multiple users.
- · Multiple languages.
- Data analysis tools.
- Load profiling tool.
- · Cost analysis and simulation.
- Excel® reporting with embedded Pivot Tables for offline analysis.
- · PDF reporting with bill simulation for POD (point of delivery) analysis.

Content

- DVD with Em²-Server software, web-server functions, relational database distributed as OVF virtual machine for easy integration into VMware® environments
- License activation code (see Em²-Server license on page 5 for further details)
- · Instructions sheet



Architecture





Software features



Deployment

Media	DVD	
Format	OVF standard format	
Compatibility	VMware® virtual machine	



Virtual machine's host characteristics

CPU (min)	64 bit (AMD Opteron / Intel Itanium)	
RAM (min)	8 GB (dedicated)	
Free disk space (min)	According to portfolio size (100 GB for the bare virtual machine), suggested at least 500GB	
Host operating system	VMware® compliant	



User interface

Virtual machine installation	VMware® software tools	
Network configuration	VMware® console access	
Application software (administration)	Web-Browser	
Application software (use)	Web-Browser	
Web-Browser compatibility	Firefox, Chrome, Internet Explorer, Safari, Opera*	

*Note: Carlo Gavazzi tested Em²-Server with the latest versions of the named browsers (2014-April)



Backup

Virtual machine backup and shapshot based on virtualed compilant backup too	Backup	Virtual machine backup and snapshot based on VMware® compliant backup tools
---	--------	---

*Note: The user is responsible for data integrity and for putting in place any necessary action to grant that information are stored and managed in a reliable and safe way, including the necessary backup and disaster recovery procedures and solutions.



Em²-Server license

License structure	Base license: it allows activating the server instance to connect up to 20 VMU-C EM and UWP 3.0 units to the target server instance. Base license extension: it allows extending the actual number of VMU-C EM / UWP 3.0 units.	
	Managed VMU-C / UWP 3.0 units	License
	20	1 base license
Necessary license	40 1 base license + 1 base license extension	
	60	1 base license + 2 base license extensions
	80	1 base license + 3 base license extensions
	100	1 base license + 4 base license extensions
License check	It is necessary a valid Internet connection with outbound communication on ports 80 and 443 to activate the Em²-Server's license. Em²-Server periodically and remotely checks the license validity with Carlo Gavazzi's license servers. If the license check is not possible or the result is not valid, the relevant Em²-Server instance is disabled, and data pushed by VMU-C EM / UWP 3.0 units do not enter the Em²-Server's database.	

Em²-Server memory format and data occupancy

Description	Value
Total available memory for database	According to available space in the server(1)
Maximum backup size	Depending on the tool and storage media of choice(1)
Resolution High resolution Low resolution	From 5 to 60 minutes interval according to configuration Daily interval
Database size management	Dynamic, based on: Current number of VMU-C EM units which are replicating their database to Em2-Server Total number of devices (Energy Meters and VMU-M units) connected to the VMU-C EM units Number of Virtual meters created at Em2-Server level Data resolution (from 5 to 60 minutes)
Range of historical data available with High resolution	Min.: 5 months Max: 10 years
Range of historical data available with Low resolution	30 years

Notes:

(1): The user is responsible for data integrity and for putting in place any necessary action to grant that information are stored and managed in a reliable and safe way, including the necessary IT architecture sizing and designing, and backup and disaster recovery procedures and solutions



Em2-Server TCP/IP networking

► Inbound TCP/IP communication

TCP/IP port number	TCP/IP port description	Purpose
80	HTTP	Access to the internal web-server
52325	SSH	Remote tunnelling feature; connection from VMU-C to VMU-Y
from 1000 to 64000 (customer selected)	SSH	Remote tunnelling feature; user access to remote VMU-C



Outbound TCP/IP communication

TCP/IP port number	TCP/IP port description	Purpose	
53	DNS	Domain name resolution	
37	NTP	Network time services access	
25	SMTP	Email message dispatching	
443	нттрѕ	Remote connection to licensing server	

Communication

Protocol	Carlo Gavazzi DP (Data Push) protocol based on web-server communication
----------	---



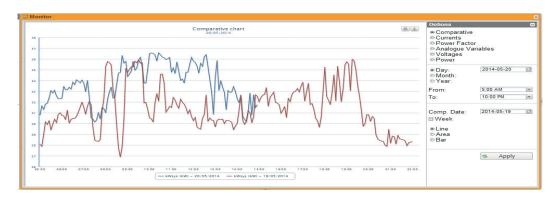
Web server

Main page



- · Web-based access via standard browser.
- · Multiple accounts.
- · Configurable access rights for each user.
- Map for locating UWP 3.0 and VMU-C EM devices.
- Navigator tool for organizing the system in cost centres according to the needs.
- On-the-fly update of the whole database, during the reception of data.

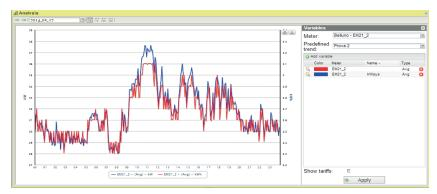
Monitoring tool



- Real time (according to sampling interval) and historical data displaying of each energy meter and power analyser variables.
- · Easy navigation of available meters and cost centres.



Analysis tool



- Real time (according to sampling interval) and historical data displaying of any combination of variables.
- Comparison of trends in different time intervals.

Synoptic tool



- Real time (according to sampling interval) displaying of energy meters and power analysers on top of one or more layouts or schematics.
- Multiple panels can be managed.

03/09/2020 Em²-Server DS ENG



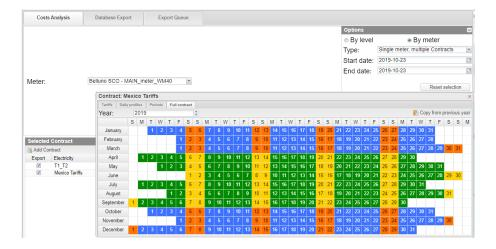
Load profile tool



- · Statistical analysis of daily consumption data.
- · Calculation of the daily baseline.
- · Estimation of the maximum power for dealing with energy suppliers.



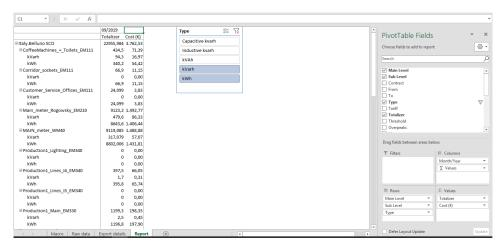
Tariff management



- · Calendar and tariff settings for cost calculation.
- · Multiple contracts management for cost simulation.



Excel reporting



- Excel reports with Pivot table for analysing consumptions and energy cost over a time interval.
- Report split into user / cost centre (for a selectable group of devices).



Billing simulation report



STATEMENT DATE 13/03/2020

> **AMOUNT DUE** 3,985.72 €

SERVICE ADDRESS

CUSTOMER: Name Address, City, (Zip Code) Phone Number

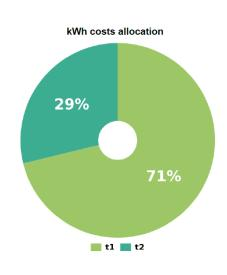
MEASUREMENT POINT

MAIN_meter_WM40

BILLING PERIOD

DATE	kWh READING	kvarh READING
01/01/2020	959,990.5 kWh	36,052.3 kvarh
29/02/2020	979,789.1 kWh	39,637.2 kvarh

CHARGES DETAILS			
COSTS	QUANTITY	UNIT PRICE	SUBTOTAL
Active energy			
t1	13,578.4 kWh	0.17 €	2,308.32 €
t2	6,219.0 kWh	0.15 €	932.85 €
Total	19,797.4 kWh		3,241.17 €
Reactive energy			
t1	3,297.5 kvarh	0.60 €	677.04 €
t2	2,398.3 kvarh	0.18 €	67.51 €
Total	5,695.8 kvarh		744.55 €
	TOTAL CI	HARGES	



· PDF reports with custom templates containing calculated costs according to measured consumptions and contract of choice.

3,985.72 €

• Report split into user / cost centre (for a selectable group of devices).

Total



References



Further reading

Document	Where to find it
User manual	www.productselection.net/MANUALS/UK/em2-server_eim.pdf
Software update	www.productselection.net/MANUALS/UK/em2-server_sw_download.pdf



CARLO GAVAZZI compatible components

Purpose	Component name/code
Web server	VMUCEMAWSSUX
	UWP30RSEXXX
Energy meters and power analysers (families)	СРА
	EM24 EM26
	EM210
	EM111 EM112 EM330 EM340
	EM270 EM271 EM280
	ET112 ET330 ET340
	WM20 WM30 WM40
Pulse concentrator	VMUMCAS1I2EM VMUOCAI3XXEM



How to order



EM2SERVERSTD ■

Enter the code replacing the symbol ☐ with the selected option (e.g.: EM2SERVER STD L1)

Options	Description
L1	Base license (up to 20 VMU-C EM/UWP 3.0)
L2	Base license extension (additional 20 VMU-C EM/UWP 3.0)*

*Note: up to 100 VMU-C EM / UWP 3.0 can be managed by a single Em² -Server instance.



COPYRIGHT ©2020

Content subject to change. Download the PDF: www.productselection.net